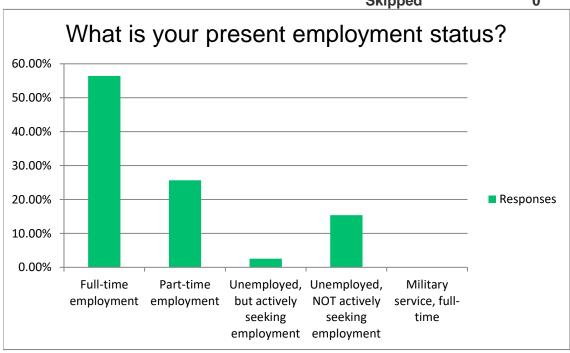
# Northwestern Connecticut Community College 2018 Graduate Survey

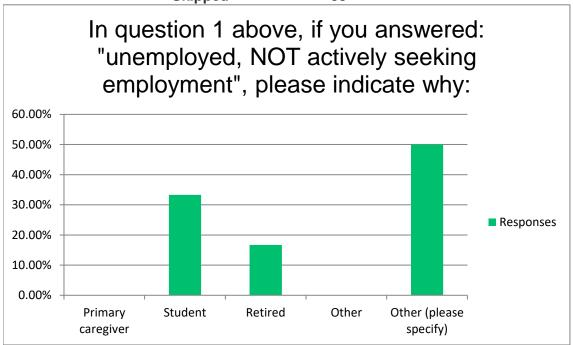
What is your present employment status?

	_	
Answer Choices	Responses	
Full-time employment	56.41%	22
i dil-time employment	30.4170	~~
Part-time employment	25.64%	10
Unemployed, but actively seeking employment	2.56%	1
Unemployed, NOT actively seeking employment	15.38%	6
Military service, full-time	0.00%	0
	Answered	39
	Skipped	0



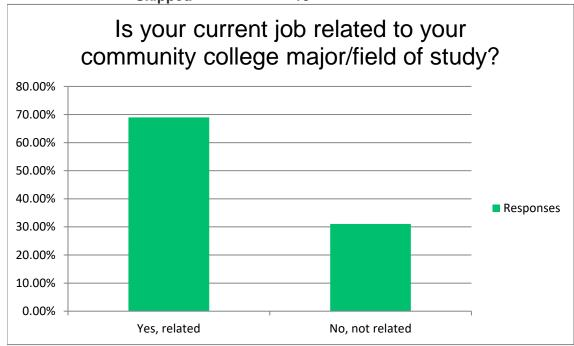
### In question 1 above, if you answered: "unemployed, NOT actively seeking employment", please indicate why:

	Skipped	
	Answered	
Other (please specify)	50.00%	3
Other	0.00%	0
Retired	16.67%	1
Student	33.33%	2
Primary caregiver	0.00%	0
Answer Choices	Responses	



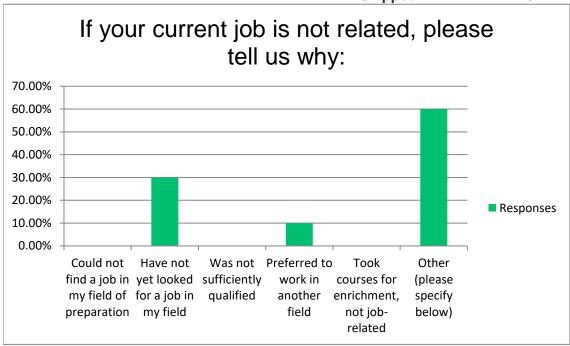
#### Is your current job related to your community college major/field of study?

Answer Choices	Responses	
Yes, related	68.97%	20
No, not related	31.03%	9
	Answered	29
	Skipped	10



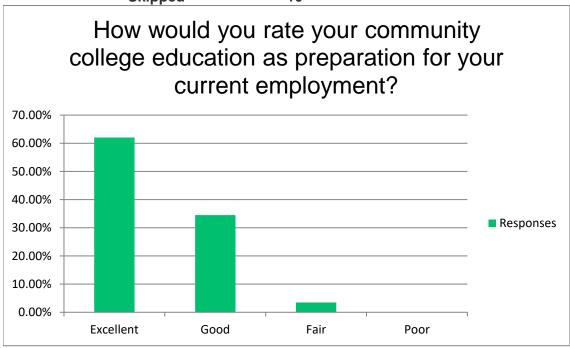
#### If your current job is not related, please tell us why:

Answer Choices	Responses	
Could not find a job in my field of preparation	0.00%	0
Have not yet looked for a job in my field	30.00%	3
Was not sufficiently qualified	0.00%	0
Preferred to work in another field	10.00%	1
Took courses for enrichment, not job-related	0.00%	0
Other (please specify below)	60.00%	6
Other Reason		6
	Answered	10
	Skipped	29



## How would you rate your community college education as preparation for your current employment?

Answer Choices	Responses	
Excellent	62.07%	18
Good	34.48%	10
Fair	3.45%	1
Poor	0.00%	0
	Answered	29
	Skipped	10



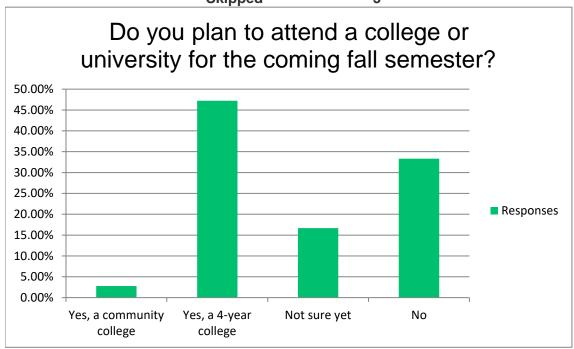
#### Did your community college education help you... (check all that apply)

Answer Choices	Responses	
Get a new job	56.00%	14
Get a salary increase	40.00%	10
Get a promotion	12.00%	3
Maintain current job	44.00%	11
	Answered	25
	Skipped	14



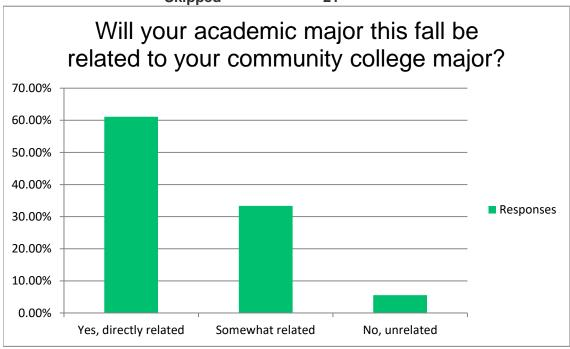
#### Do you plan to attend a college or university for the coming fall semester?

Answer Choices	Responses	
Yes, a community college	2.78%	1
Yes, a 4-year college	47.22%	17
Not sure yet	16.67%	6
No	33.33%	12
	Answered	36
	Skipped	3



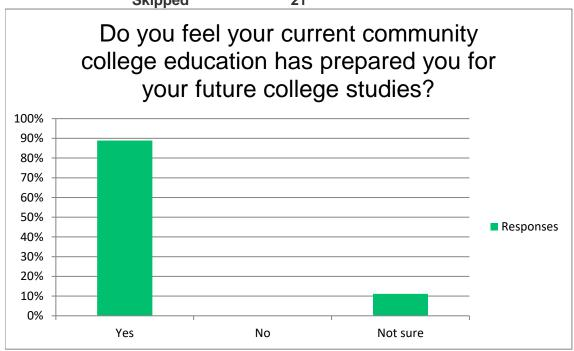
#### Will your academic major this fall be related to your community college major?

Answer Choices	Responses	
Yes, directly related	61.11%	11
Somewhat related	33.33%	6
No, unrelated	5.56%	1
	Answered	18
	Skipped	21



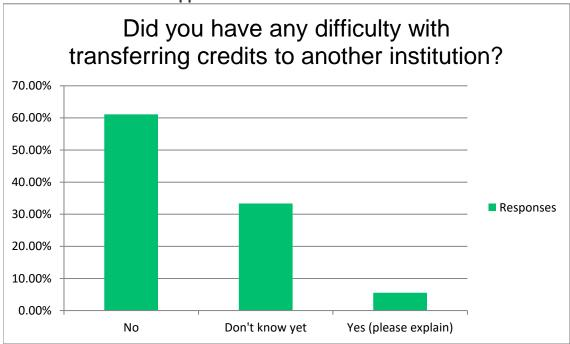
## Do you feel your current community college education has prepared you for your future college studies?

Answer Choices	Responses	
Yes	89%	16
No	0%	0
Not sure	11%	2
	Answered	18
	Skipped	21



#### Did you have any difficulty with transferring credits to another institution?

Answer Choices	Responses	
No	61.11%	11
Don't know yet	33.33%	6
Yes (please explain)	5.56%	1
	Answered	18
	Skipped	21



#### Please rate your level of satisfaction with each of the following student services at NCCC:

	Very satis	fied	Somewhat sa	tisfied	Not at all sati	sfied	Don't know	// NA	Total
Academic advising/counseling	61%	22	22%	8	14%	5	3%	1	36
Admissions services	81%	29	14%	5	0%	0	6%	2	36
Availability of faculty for interaction outside of class	81%	29	19%	7	0%	0	0%	0	36
Bookstore	42%	15	36%	13	11%	4	11%	4	36
Business services (cashiers, payment process, etc.)	61%	22	25%	9	3%	1	11%	4	36
Campus security	50%	18	19%	7	3%	1	28%	10	36
Career counseling	31%	11	19%	7	11%	4	39%	14	36
Cleanliness of facilities	75%	27	19%	7	0%	0	6%	2	36
Computer labs	67%	24	17%	6	0%	0	17%	6	36
Financial aid services	42%	15	14%	5	11%	4	33%	12	36
Library services	71%	24	6%	2	0%	0	24%	8	34
Overall quality of faculty instruction	77%	27	23%	8	0%	0	0%	0	35
Registration services	83%	29	14%	5	3%	1	0%	0	35
Services to students with disabilities	26%	9	3%	1	3%	1	69%	24	35
Student activities	40%	14	6%	2	6%	2	49%	17	35
Tutoring/academic support services	43%	15	17%	6	3%	1	37%	13	35
							Ans	wered	36
							Skip	oped	3

#### Would you recommend your community college to a friend or family member?

Answer Choices	Responses	
Yes, I would recommend	100.00%	36
No, I would not recommend	0.00%	0
	Answered	36
	Skipped	3

